# **Conductive Level Switch**

for Liquids



measuring

monitoring

analyzing

# **NE-Series**





- Multiple Setpoints Available
- Compatible with Corrosive Media
- Compatible with Dirty Media
- Highly Reliable
- Rigid Probe or Cable Versions
- Discrete Alarms or Latching Pump or Valve Control



KOBOLD companies worldwide:

ARGENTINA, AUSTRALIA, AUSTRIA, BELGIUM, BULGARIA, CANADA, CHILE, CHINA, COLOMBIA, CZECH REPUBLIC, EGYPT, FRANCE, GERMANY, HUNGARY, INDIA, INDONESIA, ITALY, MALAYSIA, MEXICO, NETHERLANDS, PERU, POLAND, REPUBLIC OF KOREA, ROMANIA, SINGAPORE, SPAIN, SWITZERLAND, TAIWAN, THAILAND, TUNISIA, TURKEY, UNITED KINGDOM, USA, VIETNAM

KOBOLD Instruments, Inc. 1801 Parkway View Drive Pittsburgh, PA 15205

Main Office:

www.koboldusa.com

1.800.998.1020 1.412.788.4890 info@koboldusa.com





# **Description**

The KOBOLD NE-Series can be used to monitor the level of liquids with a minimum conductivity of 20  $\mu$ S/cm. The device works by measuring the electrical resistance between a sensing electrode and a ground reference. Because the design has no moving parts, it handles difficult media; such as low density liquids, high viscosity liquids, or liquids with large quantities of particulates. It is available in a wide range of materials with electrodes in 316-Ti stainless steel, Hastelloy®C, or titanium. With compatible wetted parts, even concentrated acids may be measured. Up to six electrodes are available on the NE-Series, making a total of six set-points possible. A complete NE-Series level switch system consists of a ground reference, a sensing electrode, and a relay/power supply.

#### **Ground Referencing Electrode**

The basic NE can monitor a single set-point by utilizing a single sensing electrode, if an electrically conductive container is used as a ground reference. The system is grounded via the stainless steel process fitting or by using a direct wire connection from the tank wall to the power supply relay. If the container is not conductive or uses a polypropylene or PTFE fitting, the second electrode is necessary for a ground reference. For all applications, a grounding reference electrode is recommended.

#### Sensing Electrode

One electrode is required per sensing point. The length of the electrode or cable depends on the desired sensing point. To avoid electrical bridging, most of the electrode options are fully coated with a non-conductive cladding. The cladding is a complete coating which only leaves the last 1/4 inch exposed. Completely coated electrodes assure proper monitoring, even in the presence of mist formation and impure media.

# Electrode Relay/Power Supply

Operation requires one relay channel per function, alarm, or latch control. Two setpoint electrodes and a ground electrode must be connected to the relay unit to provide automatic control, such as latching tank fill and empty. The relay/power supply is available in either single or dual channel versions.

### Single Rigid Electrode



# Single Suspended Electrode



#### **Multipoint Rigid Electrodes**







#### Conductive Level Switch NE-Series



#### Single Rigid Electrode Models

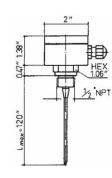
Housing Materials: Polycarbonate or Aluminum SS: 120"

Fitting: 1/2" NPT Titanium: 118" Max. Temperature Hastelloy®: 60"

Polyolefin Cladding: 190 °F Max. Pressure

PTFE Cladding:300 °FPP Fitting:220 PSIGWith PP Fittings:190 °FPTFE Fitting:90 PSIGProtection:IP 65SS Fitting:440 PSIG





Order Details: (Example: NEL-1EAP L=24")

Model	Housing	Electrode Quantity	Electrode Material	Electrode Cladding	Fitting Material	Electrode Length
NE	K- = Polycarbonate 1.38" x 2.05" x 1.97" L- = Aluminum 1.38" x 2.05" x 1.97"	<b>1</b> = One	E = Stainless Steel H <sup>2</sup> = Hastelloy <sup>®</sup> C T <sup>2</sup> = Titanium	A = Polyolefin T = PTFE Partially-Clad (to 12") V = PTFE Fully-Clad	P <sup>1)3)</sup> = PP E = Stainless Steel F <sup>2)</sup> = PTFE	When Ordering Please Specify Length:  L ="

<sup>1)</sup> Only with Stainless Steel Electrodes 2) Not with Polyolefin Cladding 3) Only with Polyolefin Cladding

Max. Pressure

#### **Multipoint Rigid Electrode Models**

Housing Materials:

Polyamide
or Aluminum
SS:
120"

Fitting:
1-1/2" NPT
Titanium:
118"

Max. Temperature

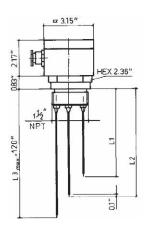
Hastelloy®:
60"

Max. Temperature

Polyolefin Cladding: 190 °F

PTFE Cladding:300 °FPP Fitting:220 PSIGWith PP Fittings:190 °FPTFE Fitting:90 PSIGProtection:IP 65SS Fitting:440 PSIG





Order Details: (Example: NEL-2EAP L=24" L2=36")

Model	Housing	Electrode Quantity	Electrode Material	Electrode Cladding	Fitting Material	Electrode Lengths
NE	L- = Aluminum 2.17" x 3.15" x 2.95" K- = Polyamide 1.38" x 2.05" x 1.97"	2 = Two 3 = Three 4 = Four 5 = Five 6 = Six	E = Stainless Steel H <sup>2</sup> = Hastelloy <sup>®</sup> C T <sup>2</sup> = Titanium	A = Polyolefin T = PTFE Partially-Clad (to 12") V = PTFE Fully-Clad	<b>P</b> <sup>1)3)</sup> = PP <b>E</b> = Stainless	When Ordering: Please Specify Length  L1 =" (shortest)  L2 ="etc (to longest)

<sup>1)</sup> Only with Stainless Steel Electrodes 2) Not with Polyolefin Cladding 3) Only with Polyolefin Cladding

# OBOLD

Max. Temperature

#### Conductive Level Switch NE-Series

# **Single Suspended Electrode Models**

Housing Materials: Polycarbonate,

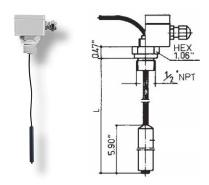
Polycarbonate, Aluminum Max. Cable Length Neoprene\*:

Fitting: 1/2" NPT

Neoprene\*: 100 feet PTFE: 30 feet Max. Pressure: 90 PSIG

Neoprene\* Cable: 140 °F PTFE Cable: 300 °F

Protection with Housing: IP 65



Order Details: (Example: NEH-1HVFK L=24")

Model	Electrode Quantity	Electrode Material	Cable Cladding	Fitting Material	Housing Type	Electrode Length
NEH-	1 = One	<ul> <li>E = Stainless Steel</li> <li>H<sup>2</sup> = Hastelloy<sup>®</sup>C</li> <li>T<sup>2</sup> = Titanium</li> </ul>	N = Neoprene* Ø 0.23" V = PTFE Ø 0.08"	<b>P</b> <sup>1)3)</sup> = PP <b>F</b> <sup>2</sup> = PTFE	K = Polycarbonate 1.38" x 2.05" x 1.97" L = Aluminum 1.38" x 2.05" x 1.97" 0 = Without (With 2 m Cable)	When Ordering: Please Specify Length  L ="

<sup>1)</sup> Only with Stainless Steel Electrodes 2) Only with PTFE Cladding 3) Only with Neoprene\* Cladding

# **Multipoint Suspended Electrodes Models**

Housing Materials: Polyamide, Max. Cable Length

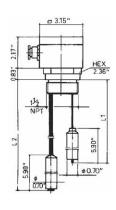
Aluminum Neoprene\*:

Fitting:1-1/2" NPTPTFE:30 feetMax. TemperatureMax. Pressure:90 PSIG

Neoprene\* Cable: 140 °F Protection with Housing: IP 65

PTFE Cable: 300 °F





Order Details: (Example: NEH-3ENPK L1=24", L2=48"...etc)

Model	Electrode Quantity	Electrode Material	Cable Cladding	Fitting Material	Housing Type	Electrode Lengths
NEH-	2 = Two 3 = Three 4 = Four 5 = Five 6 = Six	E = Stainless SteelH <sup>2</sup> = Hastelloy <sup>®</sup> CT <sup>2</sup> = Titanium	N = Neoprene* Ø 0.23" V = PTFE Ø 0.08"	<b>P</b> <sup>1)3)</sup> = PP <b>F</b> <sup>2</sup> = PTFE	K = Polycarbonate 1.38" x 2.05" x 1.97" L = Aluminum 1.38" x 2.05" x 1.97" 0 = Without (With 2 m Cable)	When Ordering: Please Specify Length  L1 =" (shortest)  L2 ="etc (to longest)

100 feet

<sup>\*</sup> Material specification: rubber cladding according to HARH07RN-F standard, approval according to EN-50525-2-21

<sup>1)</sup> Only with Stainless Steel Electrodes 2) Only with PTFE Cladding 3) Only with Neoprene\* Cladding

<sup>\*</sup> Material specification: rubber cladding according to HARH07RN-F standard, approval according to EN-50525-2-21

#### Conductive Level Switch NE-Series



# Electrode Relay/Power Supply

The NE level switch is powered by the NE-104x/304x relay/ power supply. These provide a maximum or minimum set-point signal for use in controlling liquid levels. The NE-104 is a single channel controller and the NE-304 has two independent control channels.

#### Technical Details: NE-104x, Single Control Channel

Power Supply: 230 V<sub>AC</sub>, 110 V<sub>AC</sub>,

 $24 V_{AC} \pm 15\%$ , 50-60 Hz

Power Consumption: 2 VA Max. Electrode Voltage: 10 V<sub>AC</sub> Max. Electrode Current: 0.5 mA Sensitivity (Adjustable): 0-50 kΩ

Response Time: Approx. 1 Second

Ambient Op. Temp: -4...140 °F

Output:

**Enclosure:** 

1 SPDT Relay Max. 250 V<sub>AC</sub>

@ 5 A, 600 VA IP40, Makrolon®

Terminals: IP 20

Installation: Rail Mountability

for DIN 46121 Rail



## Technical Details: NE-304x, Dual Control Channels

Power Supply: 230 V<sub>AC</sub>, 110 V<sub>AC</sub>,

 $24 V_{AC} \pm 15\%$ , 50-60 Hz

Power Consumption: 4 VA Max. Electrode Voltage: 10 V<sub>AC</sub> Max. Electrode Current: 0.5 mA Sensitivity (Adjustable):  $0-50 \text{ k}\Omega$ 

Response Time: Approx. 1 Second -4...140 °F

Ambient Op. Temp: 2 SPDT Relay Output:

> Max. 250 V<sub>AC</sub> @ 5 A, 600 VA

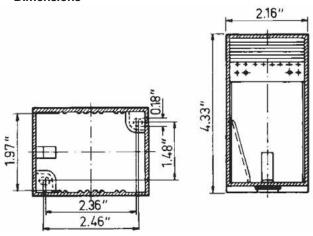
IP40, Makrolon® Enclosure:

Terminals: IP 20

Installation: Rail Mountability

for DIN 46121 Rail

#### **Dimensions**



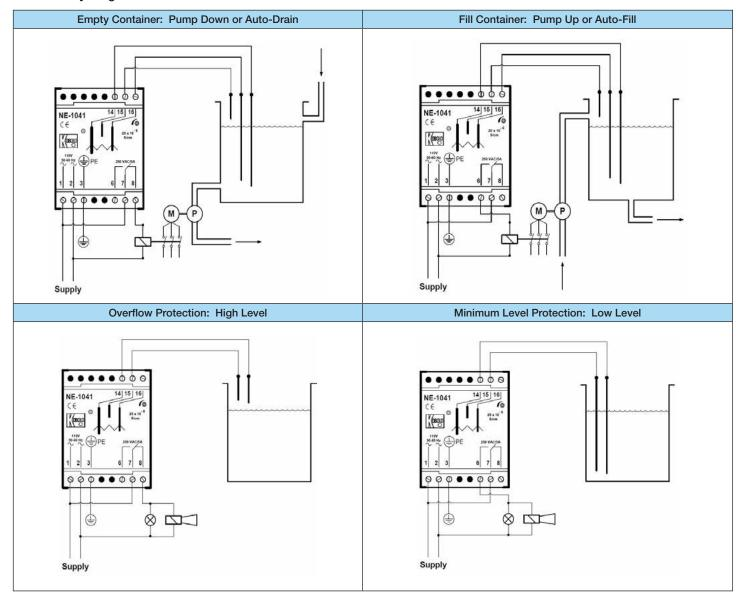
# Order Details: (Example: NE-1041)

Power Supply	Number of Control Channels				
1 Ower Suppry	1 Channel	2 Channels			
230 VAC	NE-1040	NE-3040			
110 VAC	NE-1041	NE-3041			
24 VAC	NE-1042	NE-3042			





# **Functionality Diagrams**



# Note

The ground electrode at terminal 14 may be omitted if the container wall is conductive. Terminal 14 may then be connected directly to the container wall.