Low Volume Variable Area Flow Meter and Switch

for Liquids



measuring

o

monitoring

analyzing

SWK





Switching Range: 0.05...0.1 to 13...24 l/min. Water

• Repeatability: ±2.5% f.s.

Max. Pressure: 3600 PSIG

Max. Temperature: 210 °F

Connection: G 1/2

Material: Brass, Stainless Steel, PVC

Adjustable Switch or Switch with Indicator



KOBOLD companies worldwide:

ARGENTINA, AUSTRALIA, AUSTRIA, BELGIUM, BULGARIA, CANADA, CHILE, CHINA, COLOMBIA, CZECH REPUBLIC, EGYPT, FRANCE, GERMANY, HUNGARY, INDIA, INDONESIA, ITALY, MALAYSIA, MEXICO, NETHERLANDS, PERU, POLAND, REPUBLIC OF KOREA, ROMANIA, SINGAPORE, SPAIN, SWITZERLAND, TAIWAN, THAILAND, TUNISIA, TURKEY, UNITED KINGDOM, USA, VIETNAM

KOBOLD Instruments, Inc. 1801 Parkway View Drive Pittsburgh, PA 15205

Main Office: 1.800.998.1020

1.412.788.4890 info@koboldusa.com www.koboldusa.com

Low Volume Variable Area Flow Meter and Switch Model SWK



Description

The KOBOLD SWK flow meter and switch operates on the suspended float principle, however the design does not use a conical measuring tube. A float moves in the direction of flow, against the force of a spring in a cylindrical guide tube. The float contains a permanent magnet which operates an adjustable setpoint contact and/or an indicated scale mounted on the outside. The SWK series is compact and can be mounted in any orientation. It is ideally suited for monitoring low flows in applications where low cost and high reliability are critical.





Specifications

Wetted Materials:

Brass Housings: Ni-Plated Brass, Ceramic, 301 SS

Stainless Steel

Housings: 304 SS, 301 SS,

Ceramic

PVC Housings: PVC, 301 SS, Ceramic

Connections: G 1/2 Female

Maximum

Temperature: Brass & SS: 210 °F

PVC:140 °F

Maximum

Pressure: Brass & SS: 3600 PSIG

PVC: 85 PSIG

Installation: Any Orientation
Switch Type: Bistable Reed Contact

SPST Normally Open

Switch Rating: Max. 230 VAC

60 watt

Electrical Conn: 3 foot PVC Cable Repeatability: ≤2.5% (Contact)

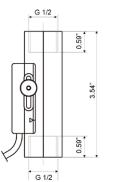
±4% (Indicator)

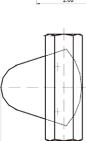
Electrical

Protection: NEMA 4/IP 65

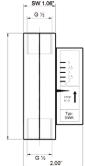
Dimensions

SWK-1...





ca. 2.75



SWK-2...

Order Details (Example: SWK-1108)

Switching Range (I/min Water)	Connection	Flow Switch			Flowmeter and Switch	
	(Female)	Material			Material	
		Brass	Stainless Steel	PVC	Brass	Stainless Steel
0.050.1	G 1/2	SWK-1101	SWK-1201	-	SWK-2101	SWK-2201
0.10.2	G 1/2	SWK-1102	SWK-1202	-	SWK-2102	SWK-2202
0.20.8	G 1/2	SWK-1108	SWK-1208	SWK-1308	SWK-2108	SWK-2208
0.51.8	G 1/2	SWK-1118	SWK-1218	SWK-1318	SWK-2118	SWK-2218
1.74.0	G 1/2	SWK-1140	SWK-1240	SWK-1340	SWK-2140	SWK-2240
4.09.0	G 1/2	SWK-1190	SWK-1290	SWK-1390	SWK-2190	SWK-2290
8.016.0	G 1/2	SWK-1116	SWK-1216	SWK-1316	SWK-2116	SWK-2216
13.024.0	G 1/2	SWK-1124	SWK-1224	SWK-1324	SWK-2124	SWK-2224