Series SB9B Ball Valve

Three-Piece *CleanTECH[™]* Sanitary Ball Valve Sizes 1/2"~4"

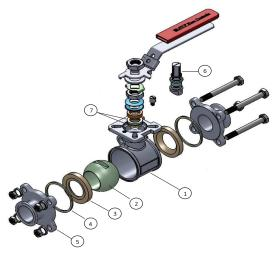


The SVF Series SB9B Sanitary Ball Valve is the newest member to our *CleanTECH*TM family of high purity products. The SB9B is an ideal, competitively priced solution for manual and automated ball valve requirements in semiconductor, food & beverage, dairy, flavorings, cosmetic and fragrance applications.

SERIES SB9B DESIGN FEATURES

- ✓ Three piece investment cast stainless steel
- ✓ Tri-Clamp end connections
- Standard interior finish is 20Ra or better
- Built-In ISO 5211 mounting pad for easy direct mount actuation
- ✓ Interior finish of 20Ra or better
- ✓ Silicone Free
- Blow-out proof stem adds safety and reliability
- All materials comply with ASTM material specifications, FDA, USDA and 3A
- Live-loaded stem packing ensures seal-tight pressure containment even under thermal cycling





The Series SB9B Ball Valve is available with additional options.

There are no elastomers used for any of the components on the SB9B valves. Only PTFE and TFM are used for seats and seals.

Specifications subject to change w/o notice. All Data Sheets on our website supersede prior publications • (SVF.SB9B.1120)



What	do	1011	nood	today2™
rr nai	uv	you	neeu	today?™

MATERIALS OF CONSTRUCTION

ITEM	DESCRIPTION	MATERIALS SPECIFICATIONS			
1	Body	316 Stainless Steel (ASTM A351 CF8M)			
2	End Connector	316 Stainless Steel (ASTM A351 CF8M)			
3	Ball	316 Stainless Steel (ASTM A351 CF8M)			
4	Stem	316 Stainless Steel (ASTM A276-316)			
5	Seat	PTFE			
6	Body Seal	PTFE			
7	Stem Seal	PTFE			

Series SB9B Ball Valve

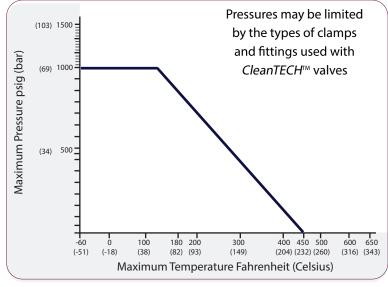
Three-Piece *CleanTECH*[™] Sanitary Ball Valve Sizes 1/2" ~ 4"



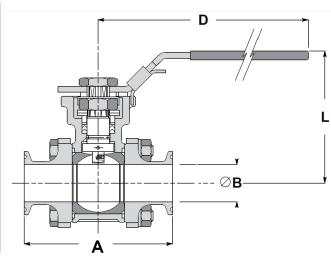
DIMENSIONS, WEIGHT, CV, TORQUE

Size	А		В		D		L		Weight		C	Torque*	
	in.	mm	in.	mm	in.	mm	in.	mm	lbs	kg	Cv	in-lbf	Nm
1/2"	3.50	89	0.37	9	4.92	125	2.91	74	1.2	0.54	8	50	6
3/4"	4.13	105	0.62	16	4.92	125	2.91	74	1.3	0.59	29	50	6
1″	4.49	114	0.87	22	6.10	155	3.50	89	3	1.36	66	93	11
1-1/2"	5.51	140	1.37	35	7.28	185	4.33	110	4	1.81	192	161	18
2″	6.14	156	1.87	47	7.28	185	4.64	118	7	3.18	434	223	25
2-1/2″	7.76	197	2.37	60	9.76	248	6.42	163	17	7.7	723	415	47
3″	9.01	229	2.87	73	9.76	248	6.77	172	26	12	1124	589	67
4″	9.49	241	3.83	97	15.55	395	7.95	202	44	20	2100	774	87

SB9B - PRESSURE/TEMPERATURE CHART



* At full differential pressure for clean fluids



Class 300

Three-Piece *CleanTECH[™]* Sanitary Ball Valve Sizes 1/2"~4"

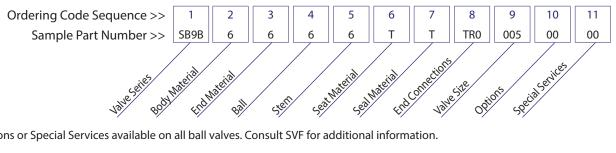


How To Order Guide (Columns 1 thru 11)

1	2	3	4	5	6
SERIES	BODY	ENDS	BALL	STEM	SEAT MATERIAL
SB9B	6 = 316 Stainless Steel	T = PTFE			
	ASTM A351 CF8M	ASTM A351 CF8M	ASTM A351 CF8M	ASTM A276-316	X = PTFE
					Cavity Filled

7	8	9	10	11
BODY SEAL	END CONNECTIONS	VALVE SIZE	OPTIONS*	SPECIAL SERVICES*
T = PTFE	TR0 = Tri-Clamp Ends	005 = 1/2"	00 = None	00 = None
		007 = 3/4"		XC = Oxygen Cleaned EP = Electropolished
		010 = 1″		
		015 = 1-1/2"		
		020 = 2″		
		025 = 2-1/2"		
		030 = 3″		
		040 = 4"		

Order Example: (SB9B6666TTTR00050000) The Part Number will contain 20 digits.



*Not all Options or Special Services available on all ball valves. Consult SVF for additional information.