

KOBOLD companies worldwide:

ARGENTINA, AUSTRALIA, AUSTRIA, BELGIUM, BULGARIA, CANADA, CHILE, CHINA, COLOMBIA, CZECH REPUBLIC, EGYPT, FRANCE, GERMANY, HUNGARY, INDIA, INDONESIA, ITALY, MALAYSIA, MEXICO, NETHERLANDS, PERU, POLAND, REPUBLIC OF KOREA, ROMANIA, SINGAPORE, SPAIN, SWITZERLAND, TAIWAN, THAILAND, TUNISIA, TURKEY, UNITED KINGDOM, USA, VIETNAM KOBOLD Instruments, Inc. 1801 Parkway View Drive Pittsburgh, PA 15205 Main Office: 1.800.998.1020 1.412.788.4890 info@koboldusa.com www.koboldusa.com



Description

The KOBOLD KPK Compact Pressure Transducer is designed to deliver high performance at an economical price. Utilizing either thin-film or piezoresistive technologies, the KPK series offers precision, shock resistance, and long term sensor stability. Noise immunity is assured by compliance with the IEC 801 standard (CE compliant). Installation is simplified by providing protection against common installation mistakes such as reverse polarity wiring, overvoltage and short circuiting. All KPK sensors undergo inspection and testing to assure a trouble-free installation.

Applications:

- Hydraulic and Pneumatic Systems
- Industrial Machinery and Machine Tools
- Injection Molding Machines
- Stamping and Forming Processes
- Pumps and Compressors
- Laboratory and Test Equipment
- HVAC Systems
- Refrigeration Equipment
- Petrochemical

Pressure Ranges:

Standard:

Optional:

Process Connection:

Materials of Construction Wetted Parts:

Accuracy

Stability:

Technical Specifications

zero point and full scale errors)



Pressure Limitations				
05 PSIG to 0200 PSIG				
3x range				
3.8x range				
0300 PSIG to 010,000 PSIG				
1.75x range				
4x range				
1.5x range				
3x range				

.

Adjustability: Response Time: Service Life:

Output:

Input Power:

Load Limitations: 4-20 mA: $0-5V_{\rm DC}$: $0-10 V_{\rm DC}$:

Shock Sensitivity: Vibration Sensitivity:

Protection Environmental: Electrical:

Weight:

Elctromagnetic Rating:

IP65 Reverse Polarity, Overvoltage and Short Circuit CE Compliant to EMC Norm EN 61326:1997/A1:1998 RFI, EMI, and ESD Protection

3.5 oz. Approx.

±10% Full Scale for Zero and Span 1 ms (10-90% Full Scale) >100,000,000 Load Cycles 4-20 mA, 2-wire

 $\begin{array}{l} \text{0-5 } V_{\text{DC}}, \text{ 3-wire} \\ \text{0-10 } V_{\text{DC}}, \text{ 3-wire} \\ \text{10-30 } V_{\text{DC}} (\text{4-20 mA}, \text{0-5 } V_{\text{DC}}) \\ \text{14-30 } V_{\text{DC}} (\text{0-10 } V_{\text{DC}}) \end{array}$

≤(Vpower Supply -10)/0.020 Amp ≥5,000 Ω ≥10,000 Ω

1000g according to IEC 60068-2-27 20g according to IEC 60068-2-6

Temperature Specs

Housing:

Connection:

 Compensated:
 32...176 °F

 Drift:
 ±0.017% Full Scale/°F for Zero and Span

 Media:
 -22...212 °F

 Ambient:
 -40...185 °F

 Storage:
 -40....212 °F

-30...0" Hg to 0...15,000 PSIG,

0...15 PSIA to 0...300 PSIA

±0.5% of Full Scale BFSL

Non-Accumulating

316 Stainless Steel

316 Stainless Steel

Adjustable

Measuring Element: 316 Stainless Steel (≤300 PSIG)

±0.25% of Full Scale BFSL

<±0.2% of Full Scale for 1 year,

1/4" Male NPT or SAE J1926-3:7/16-20

17-4PH Stainless Steel (≥500 PSIG)

(Includes the effects of non-linearity, hysterisis, non-repeatability,

No responsibility taken for errors; subject to change without prior notice.



Order Details (Example: KPK-005001127D)

Model	Pressure Range				
	0030V = -30"Hg0 PSIG	00010 = 010 PSIG	00600 = 0600 PSIG	10000 = 010000 PSIG	
	30/15 = -30" Hg15 PSIG	00015 = 015 PSIG	00750 = 0750 PSIG	15000 = 015000 PSIG	
	30/30 = -30" Hg30 PSIG	00025²⁾ = 025 PSIG	01000 = 01000 PSIG	0015A = 015 PSIA	
	30/45 = -30" Hg45 PSIG	00030 = 030 PSIG	01500 = 01500 PSIG	0030A = 030 PSIA	
KPK-	. .30/60¹⁾ = -30" Hg60 PSIG	00060 = 060 PSIG	02000 = 02000 PSIG	0060A = 060 PSIA	
	30/100 = -30" Hg100 PSIG	00100 = 0100 PSIG	03000 = 03000 PSIG	0100A = 0100 PSIA	
	30/150 = -30" Hg150 PSIG	00150 = 0150 PSIG	04000 = 04000 PSIG	0150A = 0150 PSIA	
	30/200 = -30" Hg200 PSIG	00200 = 0200 PSIG	05000 = 05000 PSIG	0200A = 0200 PSIA	
	30/300 = -30" Hg300 PSIG	00300 = 0300 PSIG	06000 = 06000 PSIG	0300A = 0300 PSIA	
	00005 = 05 PSIG	00500 = 0500 PSIG	07500 = 07500 PSIG		

¹⁾ Only with Voltage Output

²⁾Only with Current Output

Order Details (Continued) (Example: KPK-005001127D)

Accuracy	Output Signal	Fitting	Electrical Connection	Options	
1. . = 0.5% of Full Scale (Standard) 2. . = 0.25% of Full Scale	1. . = 4-20 mA, 2-Wire (Standard) 2. . = 0-5 VDC, 3-Wire 5. . = 0-10 VDC, 3-Wire	2 = 1/4" NPT (Standard) 3 = SAE J1926-3:7/16-20 Adjustable	 1 = Mini Hirschmann Connector with 36" Polyurethane-Clad Cable 2 = 4-pin Bendix (Ni-plated Aluminum) 3 = 6-pin Bendix (Ni-plated Aluminum) 6 = 1/2" NPT Male Conduit with 36" Polyurethane-Clad Cable 7 = Mini Hirschmann Connector (Standard) 25 = M12 x 1 (4-pin Micro-DC) 	D = Surge Damping Orifice	
Accessories: P/N 807.037 = 4-Pin Micro-DC Connector with 6-foot Cable for Electrical Connection 25 P/N 807.037/5M = 4-Pin Micro-DC Connector with 16-foot Cable for Electrical Connection 25 P/N 807.037/10M = 4-Pin Micro-DC Connector with 32-foot Cable for Electrical Connection 25					

Diaphragm Seals*

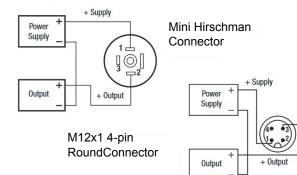
Model Description	
KP-120215	1-1/2" Tri-Clamp [®] 316 SS Diaphragm Seal with Glycerine Fill
KP-120220	2" Tri-Clamp [®] 316 SS Diaphragm Seal with Glycerine Fill
KP-2002 SSG	3/4" NPT 316 SS Flush Diaphragm Seal with Glycerine Fill

* Only for Ranges $\geq 0...60$ PSIG and Fitting Option 2

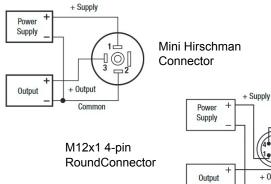


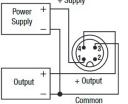
Wiring Diagrams and Electrical Connections

4-20 mA Output, 2 Wire



Voltage Output, 3 Wire





4-20 mA Output, 2 Wire					
Wire	Bendix, 4-Pin or 6-Pin	Mini Hirschmann	Cable	M12x1	
+ Supply	pin A	pin 1	Red	pin 1	
+ Output	pin B	pin 2	Black	pin 3	

Load Limitations 4-20 mA Output Only				
$V_{min} = 10V + (0.022 \times R_L)$ $R_L = R_S + R_W$				
	$R_{I} = Loop Resistance (ohms)$			
	R_{s}^{-} = Sensor Resistance (ohms)			
	R_{W} = Wire Resistance (ohms)			

Voltage Output, 3 Wire					
Wire	Bendix, 4-Pin or 6-Pin	Mini Hirschmann	Cable	M12x1	
+ Supply	pin A	pin 1	Red	pin 1	
Common	pin B	pin 2	Black	pin 3	
+ Output	pin C	pin 3	White	pin 4	

Dimensions





*Mate Supplied Separately or Customer Supplied