

KOBOLD companies worldwide:

ARGENTINA, AUSTRALIA, AUSTRIA, BELGIUM, BULGARIA, CANADA, CHILE, CHINA, COLOMBIA, CZECH REPUBLIC, EGYPT, FRANCE, GERMANY, HUNGARY, INDIA, INDONESIA, ITALY, MALAYSIA, MEXICO, NETHERLANDS, PERU, POLAND, REPUBLIC OF KOREA, ROMANIA, SINGAPORE, SPAIN, SWITZERLAND, TAIWAN, THAILAND, TUNISIA, TURKEY, UNITED KINGDOM, USA, VIETNAM KOBOLD Instruments, Inc. 1801 Parkway View Drive Pittsburgh, PA 15205 Main Office: 1.800.998.1020 1.412.788.4890 info@koboldusa.com www.koboldusa.com



Description

The economical KOBOLD UTS is designed to monitor gas burners (e. g. oxygen, hydrogen, methane, inert gases). It works via the suspended float principle. The media enters through a 4 mm hole within the M18x1.5 connection and exits through six holes concentrically positioned around the inlet hole. This special connection is made especially for the UTS and is also provided with a special seal. For horizontal installations, a required 1/4" NPT or G1⁄4 adapter is optionally available. Because of the compact design, the UTS is an optimal choice for small installation spaces. It also features a borosilicate glass measuring tube that is easy to exchange. The armature is made of nickel plated brass or stainless steel with impact resistant polystyrene protection.



Technical Details

Installation Position: Accuracy Class: Max. Pressure: Process Temperature: Ambient Temperature: Connections without Adapter: with Adapter: Vertical, Flow from Bottom 4 According to VDI/VDE 3513 45 PSIG 32...150 °F 32...120 °F M18 x1.5 Axial G 1/4 or 1/4" NPT (for Horizontal Pipes)

IP 65

MaterialsFitting:Ni-plated Brass,
304 or 316L Stainless SteelMeasuring Tube:Borosilicate GlassBulb:PolystyreneFloat:304 or 316L Stainless SteelO-ring:NBR or FKM, model dependantMaterial Combinations:See Table Below

Material Combination

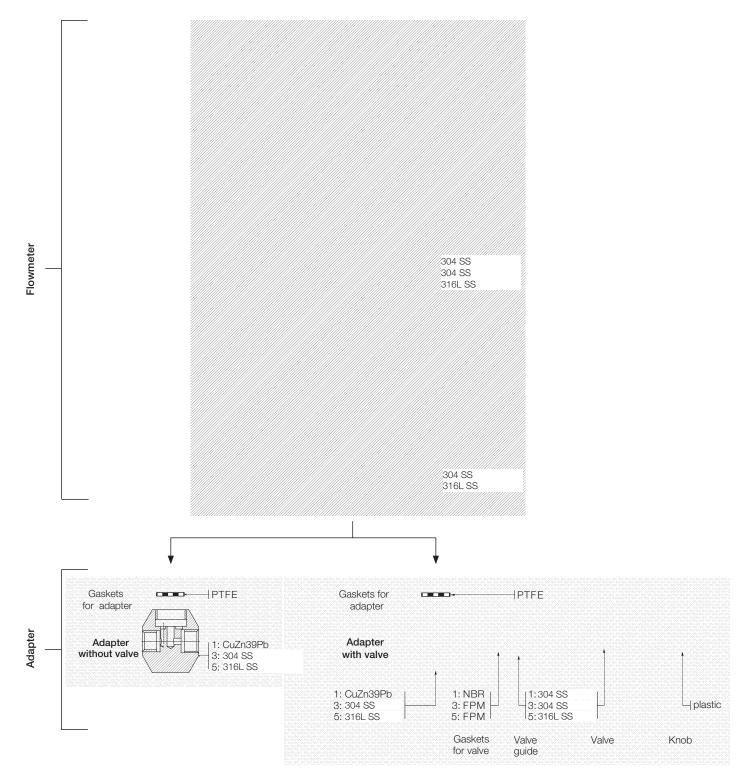
Protection:

Model	Housing	Valve	Float	Gasket	Measuring Tube	Bulb
UTS-1	Ni-plated Brass	304 SS	304 SS	NBR	Borosilicate Glass	Polystyrene
UTS-3	304 Stainless Steel			FKM		
UTS-5	316L Stainless Steel	316L SS	316L SS			

Variable Area Flowmeter Model UTS



Material Diagram





Order Details Flowmeter (Example: UTS-1 10A 0N2L)

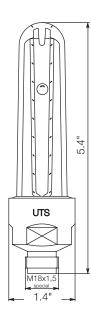
Model	Housing	Air Measuring Ranges ²⁾ (SCFH)	Connection ¹⁾ /Flow Direction	Option
UTS	1 = Ni-plated Brass 3 = 304 Stainless Steel 5 = 316L Stainless Steel	10A = 0.404.0 12A = 0.636.3 14A = 1.010 16A = 1.616 18A = 2.525 20A = 4.040 22A = 6.363 24A = 10100 YYY ³ = Custom Range	Without Adapter 0000 = M18x1.5, from Bottom With Adapter, Without Valve 0l2L = G 1/4 Adapter, from Left 0l2R = G 1/4 Adapter, from Right 0N2L = 1/4" NPT Adapter, from Left 0N2R = 1/4" NPT Adapter, from Right With Adapter, With Valve 1l2L = G 1/4 Adapter, from Left 1l2R = G 1/4 Adapter, from Right 1N2L = 1/4" NPT Adapter, from Right 1N2L = 1/4" NPT Adapter, from Right	0 = Without Y = Special (Please Specify)

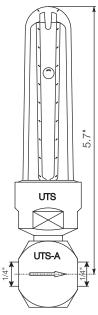
¹⁾ Adapter material same as housing material.

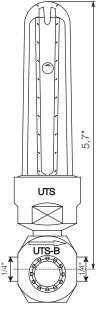
²⁾ At 1.013 bar abs and 20 °C

³) Specify the following on your quotation request or your order: media with density & viscosity (if not a commonly known gas), operating downstream pressure & temperature, and the full scale value with requested units of measure (i.e. Argon, 20 psi, 50 °F, 350 NLPH)

Dimensions







Mounting on Back Side

