



WALL MOUNT AND DUCT MOUNT VERSION AVAILABLE

OUTDOOR TEMPERATURE
OFFSET FOR SETPOINT RESET
DUE TO LOW OUTDOOR
TEMPERATURE.

N/C AND N/O CONTACT OUTPUT FOR ON/OFF CONTROL.

MODULATION OUTPUT (0-10V) FOR PROPORTIONAL CONTROL.

SETPOINT ADJUSTMENT INSIDE CASE. NO HUMIDISTAT GUARD REQUIRED.

ACTUAL HUMIDITY OUTPUT AVAILABLE (0-10V).

LOW COST.

THE HSA CAN BE MOUNTED DIRECTLY ON DRYWALL OR WITH AN ELECTRICAL BOX.

THE HSA-DM COMES WITH BACKING GASKET AND MOUNTING SCREWS FOR INSTALLATION DIRECTLY ON DUCTS

#### WHY OUTDOOR TEMPERATURE OFFSET IS REQUIRED:

When outdoor temperatures fall below freezing, condensation may form on windows or thermopanes due to the large temperature difference between the two sides of the glass. Since insulation values for even the best thermally insulated windows are lower than an R5 rating, all windows installations can be subject to this fogging effect. The HSA humidistat, when used with the OTS-1 outdoor temperature sensor, detects low temperatures outside and automatically lowers (offsets) the humidity setpoint to prevent water condensation on your windows. The offset amount is nonlinear to avoid having the setpoint drop too low on very cold days.



## **DESCRIPTION:**

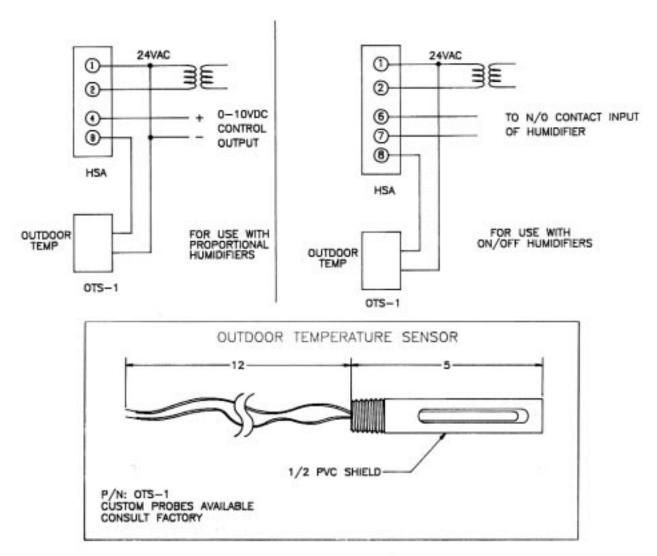
The Intempco HSA is a humidity sensor/controller with several output features. It may be used as a modulating controller for proportional humidifiers, or as an on/off controller for humification or dehumidification systems (using the N/C contact).

The setpoint may be offset (downward) due to outdoor temperatures below freezing with the addition of the optional OTS-1 temperature sensor. An advanced non-linear offset rate is used to allow high offset ratios without the danger of having the setpoint drop too low on very cold days.

An actual setpoint output is available for precise adjustment and monitoring of the reset function, and a humidity output is available for monitoring the actual humidity at the humidistat.

The HSA is rugged and can withstand most ventilation type conditions including swimming pool environments.

## TYPICAL APPLICATIONS





### SPECIFICATIONS:

POWER INPUT 24VAC ±15% 27VDC +20% -0%

**POWER CONSUMPTION** 2 VA MAX.

**INPUTS** OTS-1 SENSOR FOR OUTDOOR

**TEMPERATURE** 

OUTPUTS ACTUAL HUMIDITY 0-10 VDC CORRESPONDING TO 0-100% RH

MODULATION CONTROL 0-100% RH ACTUAL SETPOINT 0-5 VDC

CORRESPONDING TO 0-100% RH

CONTACT OUTPUT N/C AND N/O 3A @ 120VAC

MAXIMUM FOR RESISTIVE LOADS

**OUTPUT IMPEDANCE** 10KΩ ALL OUTPUTS

SETPOINT RANGE 0-100%

PROPORTIONAL BAND 3%-10%

**OFFSET RATIO** 1/6, TO 1/1, SEE CURVE FOR

OFFSET CHARACTERISTICS

SENSOR ACCURACY ± 3% AT 40% RH, 23° C

**TEMPERATURE RANGE** OPERATING 10°C TO 40°C, 0-95% RH

STORAGE -10°C TO 50°C, 0-95% RH

#### **CONNECTIONS:**

TB # 1 - COMMON

TB # 2 - 24 VAC INPUT 2VA MAX.

TB # 3 - ACTUAL HUMIDITY OUTPUT

0-10 VDC

TB # 4 - CONTROL OUTPUT 0-10 VDC

TB # 5 - NORMALLY OPEN CONTACT (OPEN IF SETPOINT > RH)

TB # 6 - CONTACT COMMON

TB # 7 - NORMALLY CLOSED CONTACT (CLOSED IF SETPOINT > RH)

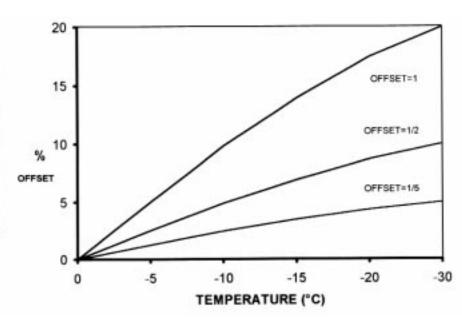
TB #8 - OTS-1 SENSOR INPUT

TB #9 - ACTUAL SETPOINT 0-5 VDC

## **OFFSET CHARACTERISTICS:**

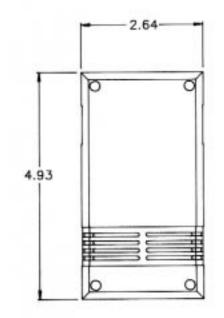
To calculate % offset, multiply the % offset  $_{ratio=1}$  by the offset ratio. For example: at -20° c with an offset ratio of 1/2 the offset would be (-16.6%)x(1/2) = -8.3%. If the setpoint was 40% RH the actual setpoint as modified by outdoor reset would be 31.7%. See the chart and graph below for offset values at various temperatures.

TEMPERATURE		PERCENT
°F	°C	OFFSET
32	0	0%
23	-5	-5%
14	-10	-10%
5	-15	-13.2%
-4	-20	-16.6%
-22	-30	-21.4%
-40	-40	-28.9%



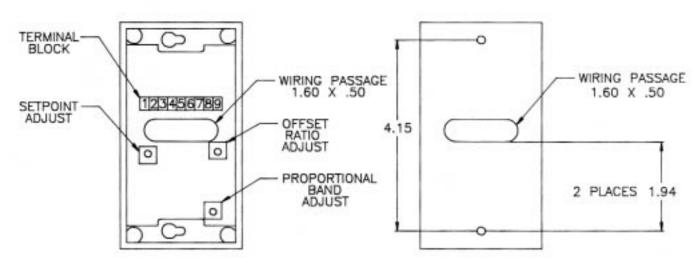


# MECHANICAL AND INSTALLATION INFORMATION





## **ENCLOSURE DIMENSIONS**



ADJUSTMENT LOCATIONS

DRYWALL MOUNTING TEMPLATE

WARRANTY EVERY UNIT IS WARRANTED FOR ONE YEAR AGAINST DEFECTS IN MATERIAL AND WORKMANSHIP. CONTACT INTEMPCO CONTROLS FOR DETAILS.

2511, Guenette Montreal, (Quebec) Canada H4R 2E9 Tel.: (514) 337-7471 Fax: (514) 337-7475

Fax: (514) 337-7471 www.intempco.com

## **DISTRIBUTED BY:**